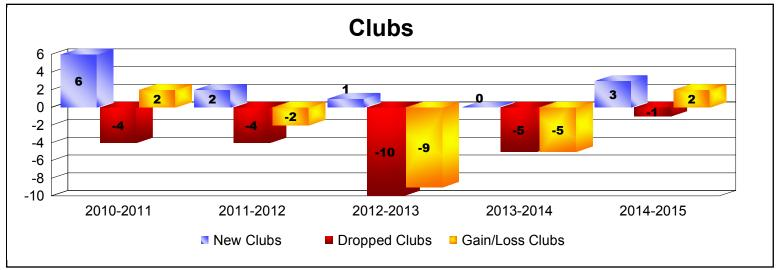
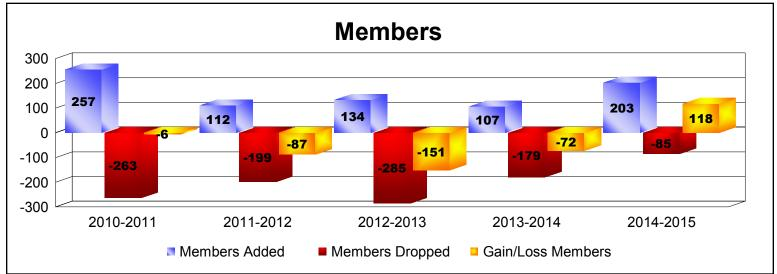
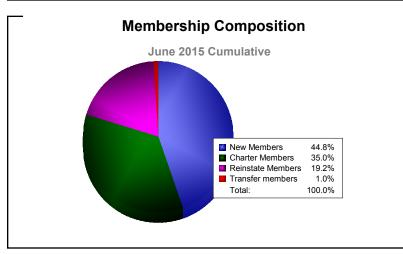
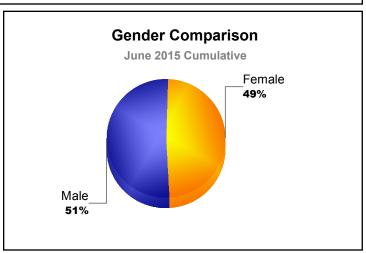
District 414 As of June 2015 Cumulative

Year	New Clubs	Dropped Clubs	Gain/ Loss Clubs	New Members	Charter Members	Reinstate Members	Transfer Members	Total Member Added	Total Members Dropped	Gain/ Loss Members
2010-2011	6	-4	2	77	142	34	4	257	-263	-6
2011-2012	2	-4	-2	50	44	15	3	112	-199	-87
2012-2013	1	-10	-9	76	26	17	15	134	-285	-151
2013-2014	0	-5	-5	73	18	13	3	107	-179	-72
2014-2015	3	-1	2	91	71	39	2	203	-85	118
Average	2	-5	-2	73	60	24	5	163	-202	-40









MBR0065 Page 1 of 1 7/23/2015 9:11:38AM